
SLATWALL PROTIPS

AVOID THE SAME OLD COLORS THAT WE HAVE ALL SEEN A MILLION TIMES IN TERRIBLE STORES



Antique White

Almond

Birch

Ð




Black





Cherry







DON'T JUST USE FULL 4X8' SHEETS


Cut it/design it so it's clear that you didn't just take the path of least resistance.




DON'T COVER THE WALL FROM FLOOR TO CEILING



BEWARE: SLATWALL ENCOURAGES INEFFICIENT MERCHANDISING



BREAK THE SLATWALL INTO VERY SHOPABLE SECTIONS





ALSO, USE INSERTS TO INCREASE STRENGTH AND DRESS IT UP



